


MONTHLY MEMBERSHIP PROGRESS REPORT

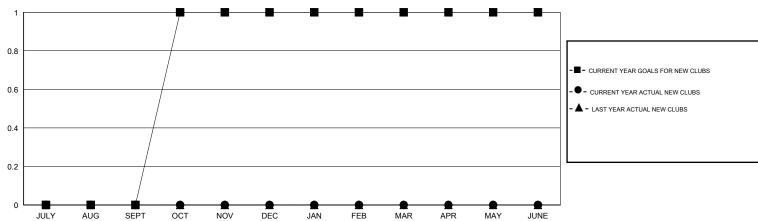
District 10

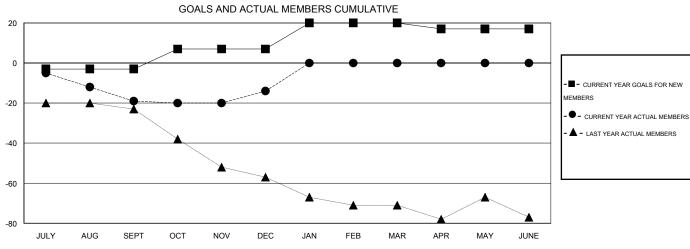
Results as of: 12/31/2014

GMT: THOMAS MATNEY LOCATION MICHIGAN GMT CA 1



GOALS AND ACTUAL NEW CLUBS CUMULATIVE





DROPPED CLUBS: 0 DROPPED MEMBERS		23 CLUBS OF 59 ADDED 1 OR MORE NEW MEMBERS	GENDER DISTRIBUTION MALE 1,207 (76.30%) FEMALE 375 (23.70%)		
DECEASED CLUB CANCELLED OTHER TOTAL	5 0 59 64	CLICK HERE FOR HEALTH ASSESSMENT DATA	FAMILY UNIT MEMBERS HEAD OF HOUSEHOLD NON-HEAD OF HOUSEHOL	D	251 123 128